



#### TECH SHEET: PAS-11

Issue date: 27-04-2015 Expiry date: 31-12-2016 Page 1 of 2

# FIRE PILLOWS P4 Fire Pillows

## DESCRIPTION

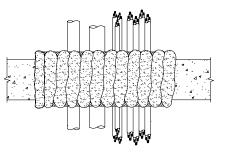
Fire rated pillows containing non-combustible rockwool in a woven fabric cover suitable for sealing larger penetrations and expansion joints for up to 3 hours of fire resistance.

## APPLICATIONS

Expansion joints, penetrations through concrete and brick walls and floors containing electrical cables and cable trays and metal pipes. Should be used in conjunction with Pyropanel Multiflex and Pyropanel Intumex F for maximum fire resistance.

## **FEATURES**

- Fully certified to Australian Standards AS1530.4 and AS4072.1 for up to 3 hours of fire rating depending on the construction element they are installed in
- Light weight and very easy to use
- 3 sizes available
- Not suitable for external use
- Maximum penetration size for floors and walls:
  - 400mm on shortest side x any length
  - 400-500mm on shortest side, max area 0.75m<sup>2</sup>
  - 500-600mm on shortest side, max area 0.75m<sup>2</sup>, with additional row of Pyropanel PS expanding fire pillows along both longest sides
- Use with Pyropanel Multiflex fire rated acrylic sealant and Pyropanel Intumex F fire rated putty for maximum fire resistance
- **Note:** for uninsulated metal penetrations, an insulation shield may be required to maintain insulation level due to heat transfer via the penetrating element.
- For dust free applications, refer PAS-12 Pyropanel intumescent fire pillows
- For long spans, refer to PAS-13 Pyropanel fire snake



Example of P4 fire pillows sealing electrical cables and copper or ferrous pipes, in a floor penetration

#### **Pyropanel Developments Pty Ltd**

Unit 1, 97 Lewis Rd, Wantirna South, Vic 3152 Ph: (03) 9837 8500 Fax: (03) 9837 8550 Email: sales@pyropanel.com.au Web: www.pyropanel.com.au

#### INSTRUCTIONS

- 1. Firmly pack pillows into penetration opening, ensuring the pillows are compressed to approximately 30mm thick.
- 2. Ensure that the pillow is orientated so that there is at least 200mm between fire and non fire sides
- 3. Pack material tight against pipes, cables and cable tray, ensuring all gaps and voids are filled
- Fill all gaps between pillows and between pillows and penetrations and surrounding substrate to a depth of 50mm with Pyropanel Multiflex

#### RATING

Application	Rating
Concrete and masonry walls and floor	Up to -/180/180

**Note:** Rating is maximum rating, and is dependent on fire rating of surrounding substrate - check with Pyropanel for latest test approvals if in doubt

## **MODELS AVAILABLE**

Product code	Product	Size	Compressed thickness
PLTP41	P4-1 Fire pillow	200 x 100	30mm
PLTP42	P4-2 Fire pillow	200 x 200	30mm
PLTP43	P4-3 Fire pillow	200 x 300	30mm

### **HOW TO SPECIFY**

*Eg,* "Seal penetration using Pyropanel "P4 Fire Pillows", Pyropanel Multiflex fire rated acrylic sealant, and Pyropanel Intumex F as required, and installed as per manufacturers instructions"

Distributed by: Holland Fire Doors & Windows 23 Saggart Field Rd, Minto, NSW, 2566 Ph:9603 8500 Email:sales@hollandfiredoors.com.au

Pyropanel Developments has a policy of continuous improvement and reserves the right to change methods and specifications without notice. Note: *The Tech Sheet is an uncontrolled document, If printed please refer to the Tech-Sheet on the website to check if this document is valid.* 



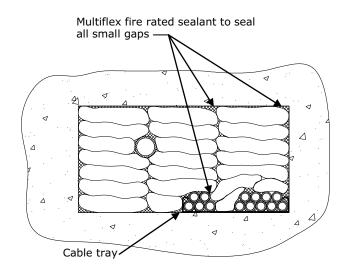
ASSA ABLOY

**TECH SHEET: PAS-11** 

Issue date: 27-04-2015 Expiry date: 31-12-2016 Page 2 of 2

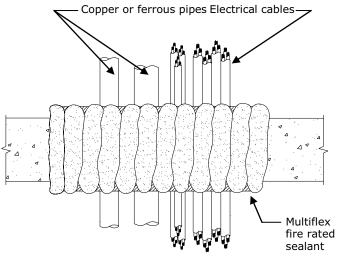
## FIRE PILLOWS P4 Fire Pillows

#### **BUILDING IN DETAILS**



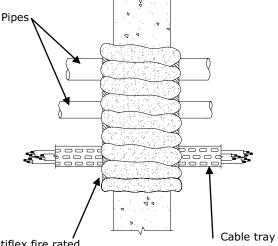
Typical elevation view of wall

Example of P4 fire pillows sealing electrical cables in a cable tray, and copper or ferrous pipes, in a wall penetration



Typical section view of floor

Example of P4 fire pillows sealing electrical cables and copper or ferrous pipes, in a floor penetration



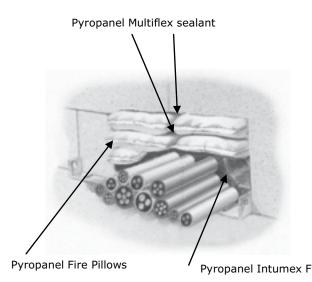
Multiflex fire rated sealant

#### Typical section view of wall

Example of P4 fire pillows sealing electrical cables and copper or ferrous pipes, in a wall penetration

#### **Pyropanel Developments Pty Ltd**

Unit 1, 97 Lewis Rd, Wantirna South, Vic 3152 Ph: (03) 9837 8500 Fax: (03) 9837 8550 Email: sales@pyropanel.com.au Web: www.pyropanel.com.au



Example of P4 fire pillows sealing electrical cables and copper or ferrous pipes, in a wall penetration with Pyropanel Multiflex fire rated acrylic sealant and Pyropanel Intumex F

**Distributed by:** Holland Fire Doors & Windows 23 Saggart Field Rd, Minto, NSW, 2566 Ph:9603 8500 Email:sales@hollandfiredoors.com.au

Pyropanel Developments has a policy of continuous improvement and reserves the right to change methods and specifications without notice. Note: The Tech Sheet is an uncontrolled document, If printed please refer to the Tech-Sheet on the website to check if this document is valid.