

TECH SHEET: BUILD-02

Issue date: 07-12-2017 Expiry date: 30-12-2018



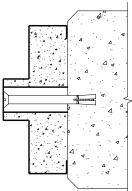
BUILDING-IN DETAILS Masonry, brick, aerated brick walls

DESCRIPTION

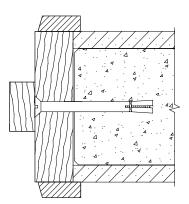
Building in details showing the approved fixing methods for masonry walls, including concrete, brick, aerated lightweight brick (Hebel®) masonry walls for up to 4 hours of fire rating.

REQUIREMENTS

- Back-filling with fire rated plasterboard, plaster, Pyropanel M4 lightweight mortar or mortar is required to meet the frame Insulation requirements of 30 minutes to the current standards (AS 1530-2014). Back-filling with Pyropanel lightweight M4 Mortar is required for Insulation requirements of 60 minutes.
- Ensure all gaps are tightly filled with Pyropanel Multiflex fire rated acoustic sealant.
- Fixings (M10 masonry steel anchors) to be at max. 400mm centres (starting 250mm from the sill)
- Note: Some special installations (e.g timber architraves/ other cladding over steel frame) require a specific frame filling material. Please check prior to installation



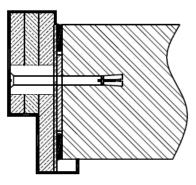
Steel frame with Dynabolt fixings at typically 400mm centres (up to 4 hours)



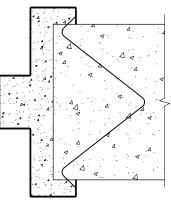
1hr Timber frame - single row of concealed dynabolts at typically 400mm centres (optional plaster wall lining shown)

Pyropanel Developments Pty Ltd

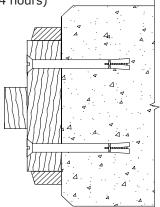
235 Huntingdale Rd, Oakleigh, Vic 3166 Ph: **(03) 9837 8500** Fax: (03) 9837 8550 Email: **sales@pyropanel.com.au** Web: **www.pyropanel.com.au**



Slide in Steel frame with Dynabolt fixings at typically 400mm centres (up to 4 hours)



Wire ties for block wall or cast into concrete panel wall (up to 4 hours)



Optional fixings for 1hr timber frame with two rows of dynabolts at typically 400mm centres. Also approved for fixing steel frames.

Distributed by:

Holland Fire Doors & Windows 23 Saggart Field Rd, Minto, NSW, 2566 Ph:9603 8500 Email:sales@hollandfiredoors.com.au

Pyropanel Developments has a policy of continuous improvement and reserves the right to change methods and specifications without notice. Note: *The Tech Sheet is an uncontrolled document, If printed please refer to the Tech-Sheet on the website to check if this document is valid.*